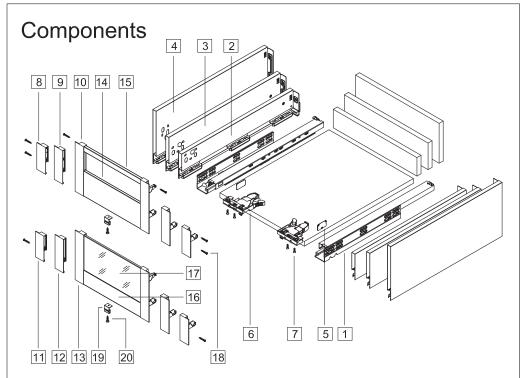
# **StrongMax**



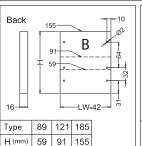




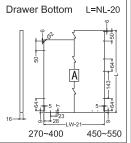
1.Cabinet profiles: L/R	11. Front Fixing brackets L/R
2.89 Drawer profiles: L/R	12. Front Fixing brackets L/R
3.121 Drawer profiles: L/R	13. Front FlxIng brackets L/R
4.185 Drawer profiles: L/R	14. Front section
5.Side cover plate	15. Cross square rail
6.Locking brackets L/R	16. Front section
7.Locking brackets screw (Ø3.5X15)	17. Glass Front (89/121/185)
8.Front Fixing brackets L/R	18. Front section Screw (Ø3.5x25)
9.Front Fixing brackets L/R	19. Bottom fixed
10. Front Fixing brackets L/R	20. Bottom fixed Screw (Ø3.5x15)

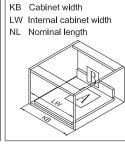
Nominal length	Internal drawer length	Min.installation length of drawer
270mm	244mm	275mm
300mm	274mm	305mm
350mm	324mm	355mm
400mm	374mm	405mm
450mm	424mm	455mm
500mm	474mm	505mm
550mm	524mm	555mm

### **Drawer Back and Bottom Dimensions**



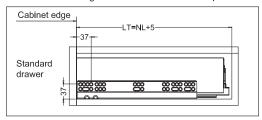




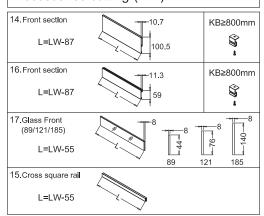


#### Installation dimensions (mm)

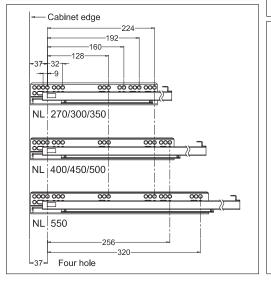
#### Nominal slide length=NL Internal cabinet depth=LT



## Accessories cutting (mm)

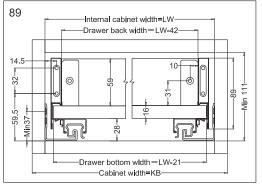


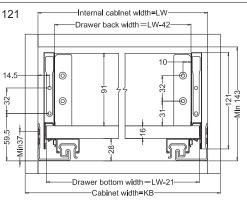
# Screw positions of the sides

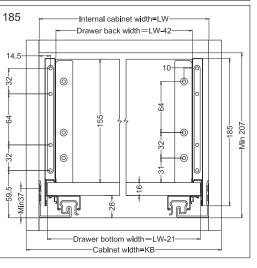


#### Drawer installation dimensions (mm)

#### LW=Internal cabinet width







# **StrongMax** Inner series slender metal drawer Assembly removal and adjustment

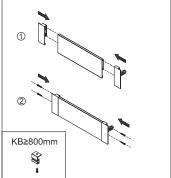


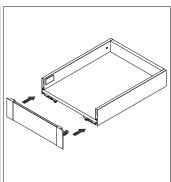
**StrongMax** Series slender metal drawer Assembly removal and adjustment

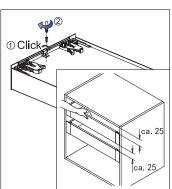
**StrongMax - 89** Inner drawer glass front assembly

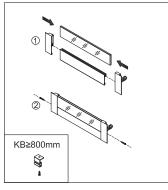


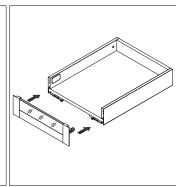
StrongMax - 89 Inner drawer front assembly

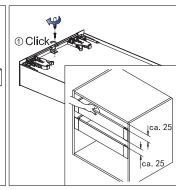




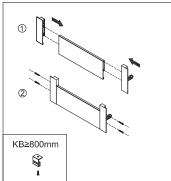


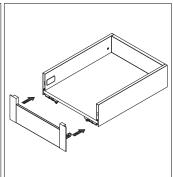


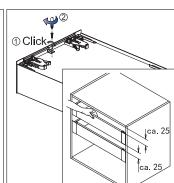




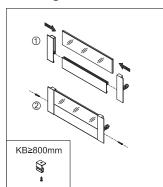
StrongMax - 121 Inner drawer front assembly

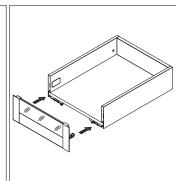


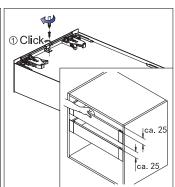




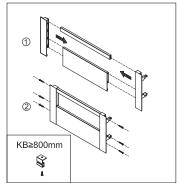
StrongMax - 121 Inner drawer glass front assembly

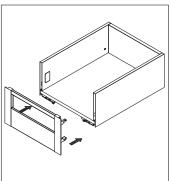


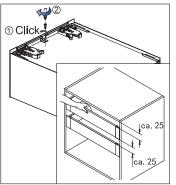




StrongMax - 185 Inner drawer front assembly







StrongMax - 185 Inner drawer glass front assembly

